Mr Vaughan Tanner
BSc MBBS FRCOphth
Consultant Ophthalmic Surgeon

Telephone: 0800 644 0900

0800 644 0700

http://www.tanner-eyes.co.uk

Tecnis Symfony Lens implant in Cataract Surgery

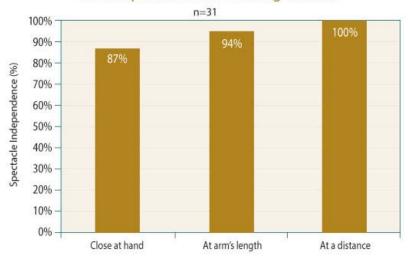
(extended range of focus lens)



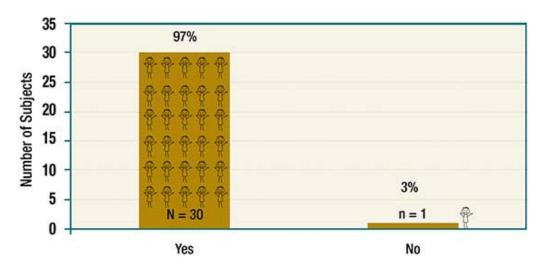
Most patients undergoing cataract surgery would like to see well in the distance and for near without glasses. Lens implants that try and achieve this have been available for over 20 years. However, early models were associated with a significant risk of visual problems such as halo and glare. Over the last few years there have been significant advances in lens technology providing much better results. There has also been increased recognition that better visual quality is achieved by using a lens which focuses for distance and intermediate work rather than distance and near work. With these extended range focus lenses inserted in both eyes the majority of patients do not need glasses for the vast majority of tasks other than reading small print.

Mr Tanner's preferred lens for this type of cataract and lens surgery is the Tecnis Symfony lens which gives excellent results as summarised in the diagrams below:

Percentage of **TECNIS®**SymonyIOL Patients Who Reported Never Wearing Glasses

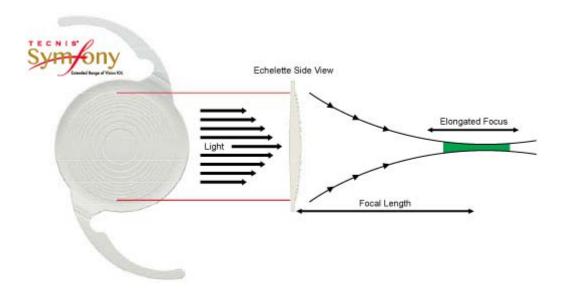


Would you elect to have TECNIS® Sympony IOL implanted again?




These lenses use two new technological innovations greatly improving patient satisfaction:

- 1. The proprietary diffractive echelette design feature extends the range of vision using a novel pattern of light diffraction.
- 2. The proprietary achromatic technology corrects chromatic aberration for enhanced contrast sensitivity.

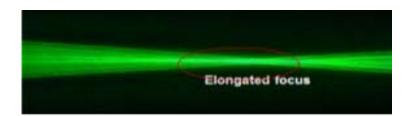


The elongated focus of the **TECNIS**® Symfony lens leads to:

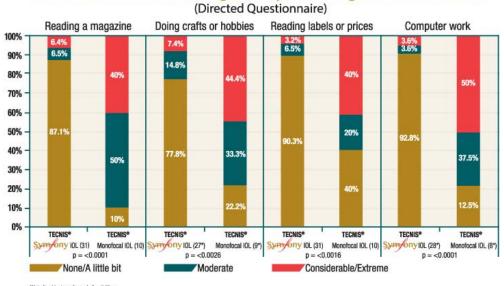
- A continuous range of high-quality vision for far, intermediate, and near distances
- Halo and glare comparable to a monofocal (distinct single focus) IOL
- Multifocal IOLs work on the principle of simultaneous vision; one image is in focus while the out-of-focus image is suppressed; halos are caused by the out-of-focus image. Because the **TECNIS**® Symfony IOL has one elongated focus it has the halo and glare profile comparable to a monofocal IOL.



TECNIS® Symfony IOL



Limitation for the following activity without glasses at 3 months



If you would like to make an appointment to discuss cataract surgery please contact my personal assistants:

Telephone: 0118 955 3457 or 01753 743418

E-mail: secretary@tanner-eyes.co.uk

Disclaimer The information provided in this document is intended as a useful aid to general practitioners, optometrists and patients. It is impossible to diagnose and treat patients adequately without a thorough eye examination by a qualified ophthalmologist, optometrist or your general practitioner. Hopefully the information will be of use prior to and following a consultation which it supplements and does not replace.

Copyright All images and graphics used in this document are subject to copyright law. Mr Tanner is particularly grateful to Mr JJ Kanski and for allowing reproduction of several of his clinical photos on this document.